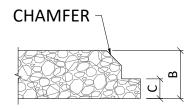


1 TYPICAL PANEL OPTIONS

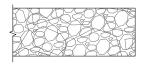


PANEL OPTIONS		
В	С	
1"	7/16"	
1-3/8"	13/16"	
2"	1-7/16"	

FINISH OPTIONS		
PRIMED CLEAR		
PRIMED WHITE		
CUSTOM PAINTED		

TEGULAR

PANEL PROFILE OPTION - TEGULAR



SQUARE

PANEL OPTIONS		
5/8"		
1"		
1-3/8"		
2"		

FINISH OPTIONS
PRIMED CLEAR
PRIMED WHITE
CUSTOM PAINTED

3 PANEL PROFILE OPTION - SQUARE 1 SCALE: 6" = 1'-0"

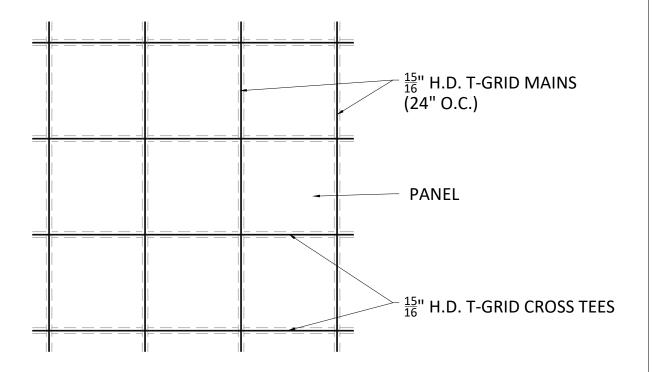


ENVIROCOUSTIC WOOD WOOL - LAY-IN CEILING PANEL OPTIONS

SHEET NUMBER

1

SCALE: AS NOTED LAST REVISED: 7/6/2022 DRAWN BY: BH



TYPICAL LAY-IN CEILING PANEL T-GRID LAYOUT

SCALE: 1/2" = 1'-0"

	PANEL SIZE		
NOMINAL	2X2	2X4	
ACTUAL SIZE	23.75" X 23.75"	23.75" X 47.75"	
RECOMMENDED CROSS TEE/FURRING SPACING	24" O.C.	48" O.C.	

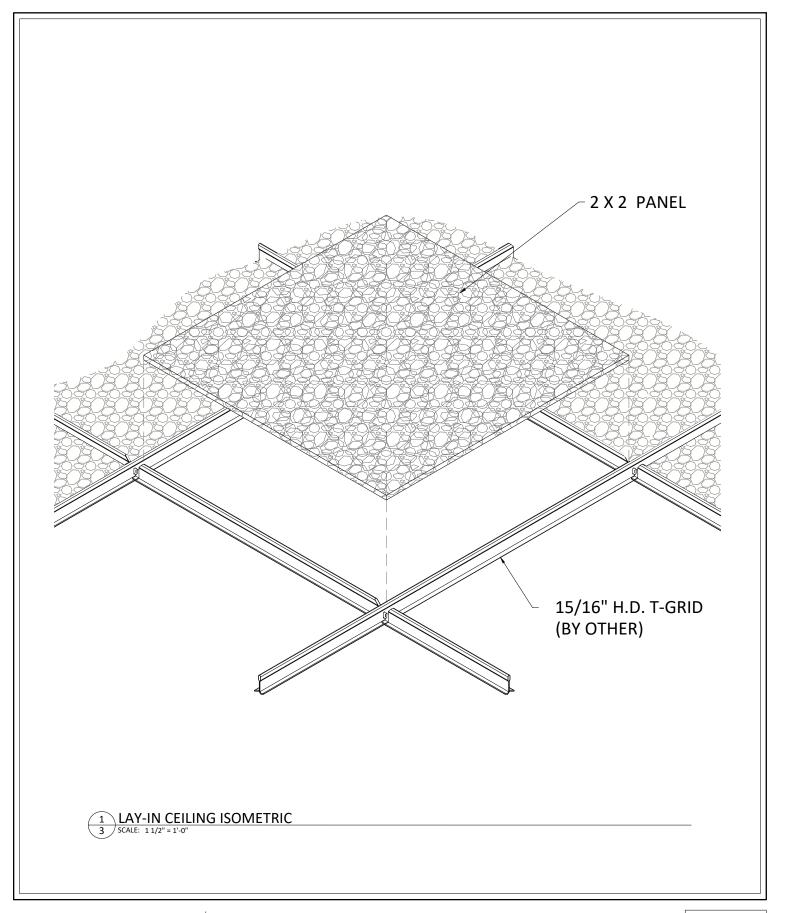


ENVIROCOUSTIC WOOD WOOL - LAY-IN CEILING TYPICAL T-GRID LAYOUT

SHEET NUMBER

2

SCALE: AS NOTED LAST REVISED: 7/6/2022



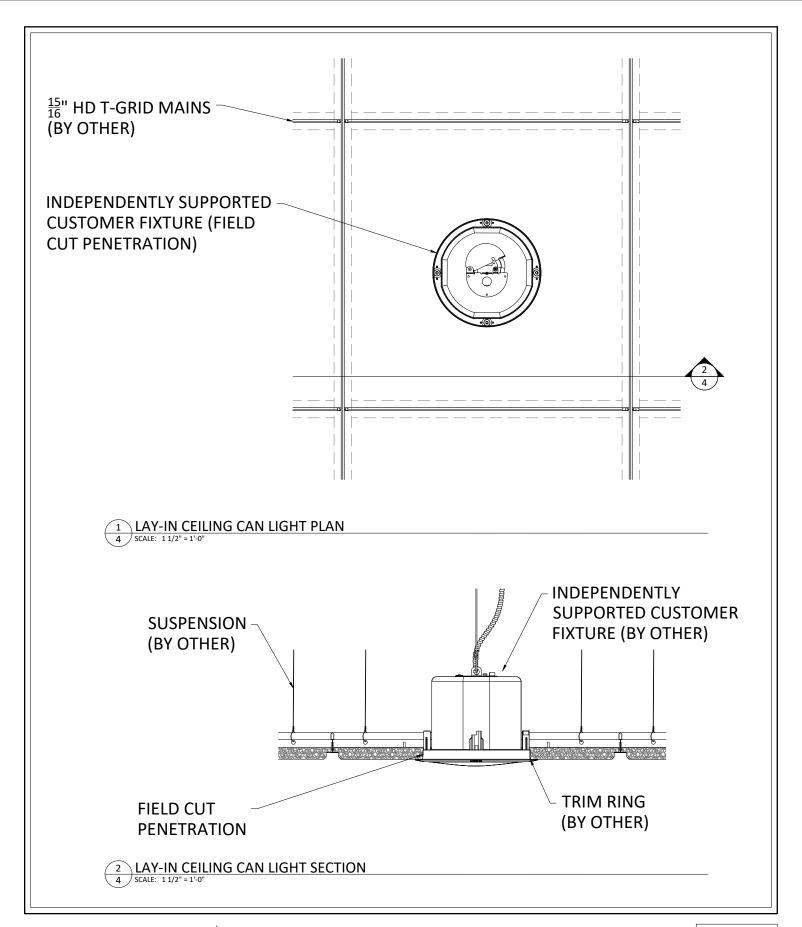


ENVIROCOUSTIC WOOD WOOL - LAY-IN CEILING ISOMETRIC

SHEET NUMBER

3

SCALE: AS NOTED LAST REVISED: 7/6/2022 DRAWN BY: BH



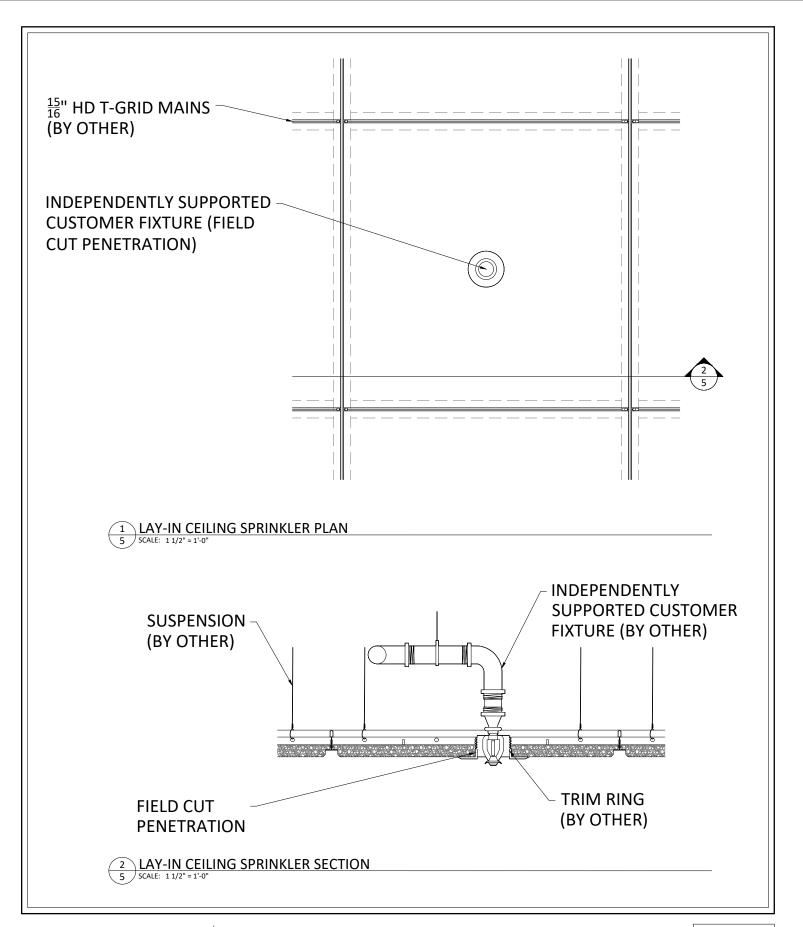


ENVIROCOUSTIC WOOD WOOL - LAY-IN CEILING CAN LIGHT DETAILS

SHEET NUMBER

4

SCALE: AS NOTED LAST REVISED: 7/6/2022



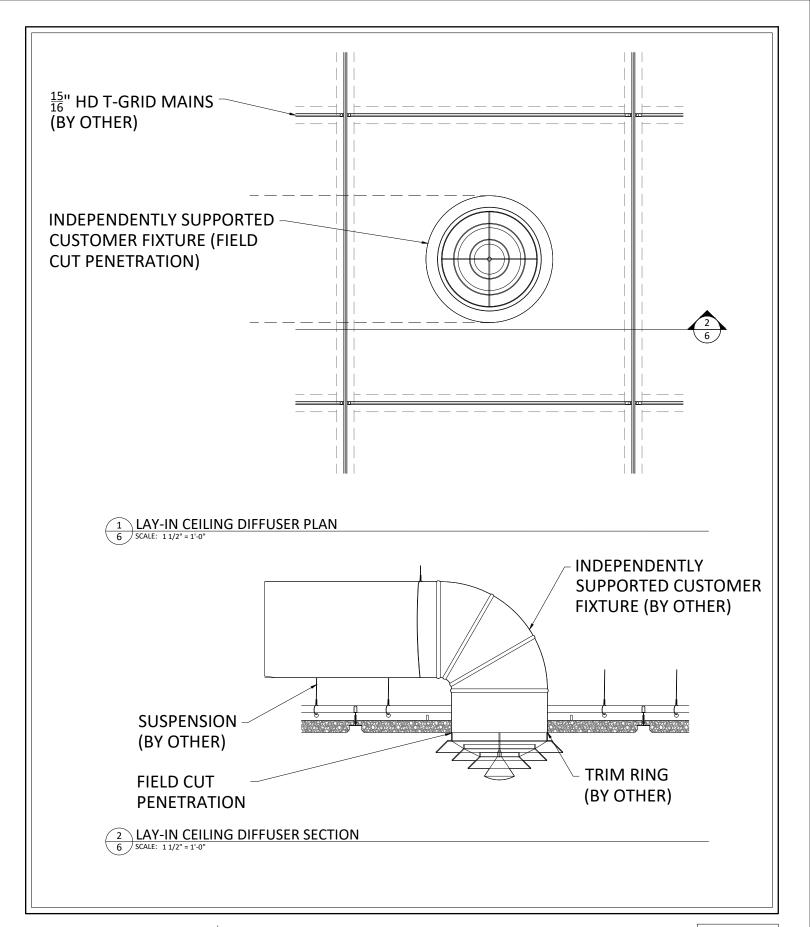


ENVIROCOUSTIC WOOD WOOL - LAY-IN CEILING SPRINKLER DETAILS

SHEET NUMBER

5

SCALE: AS NOTED LAST REVISED: 7/6/2022



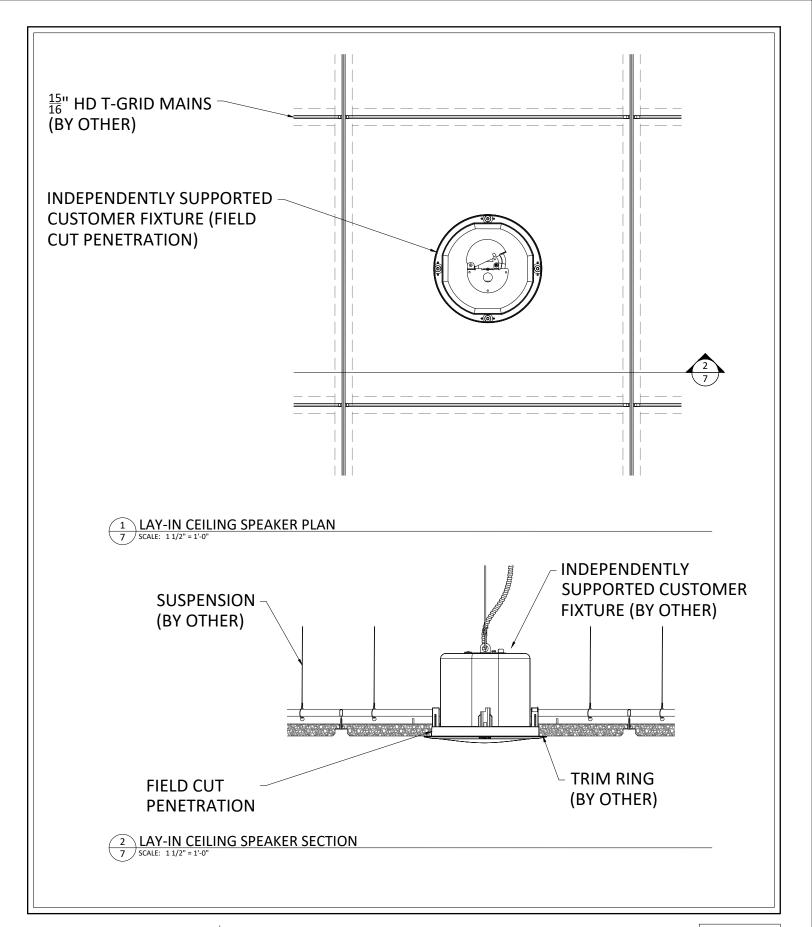


ENVIROCOUSTIC WOOD WOOL - LAY-IN CEILING DIFFUSER DETAILS

SHEET NUMBER

6

SCALE: AS NOTED LAST REVISED: 7/6/2022



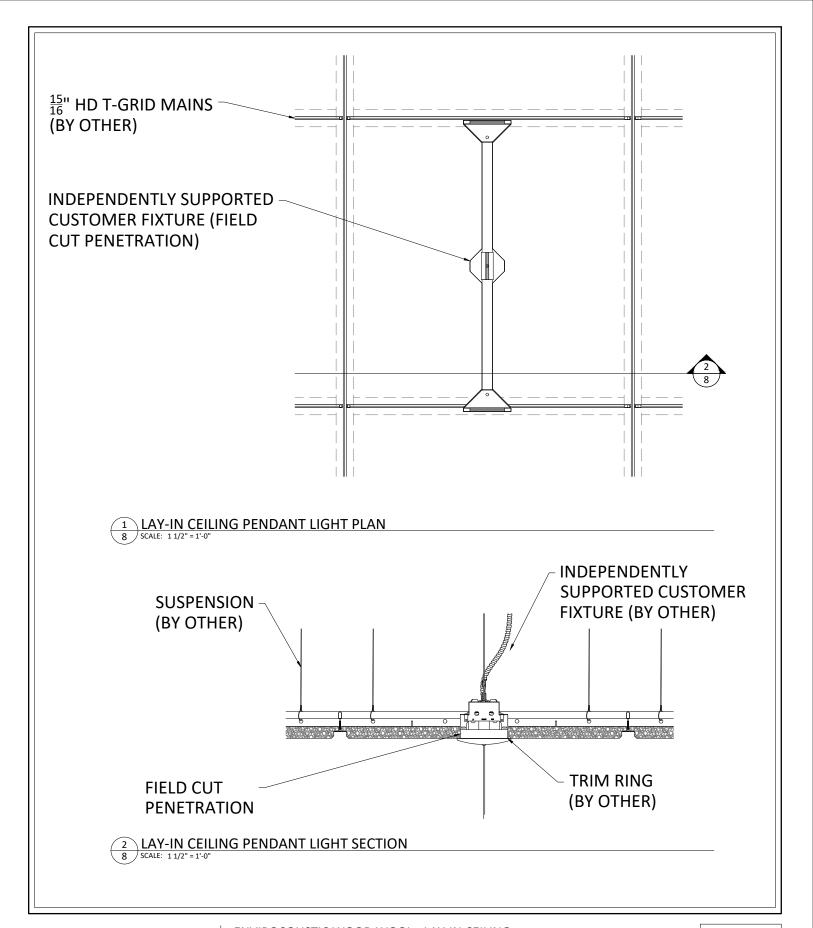


ENVIROCOUSTIC WOOD WOOL - LAY-IN CEILING RECESSED SPEAKER DETAILS

SHEET NUMBER

/

SCALE: AS NOTED LAST REVISED: 7/6/2022





ENVIROCOUSTIC WOOD WOOL - LAY-IN CEILING PENDANT LIGHT DETAILS

SHEET NUMBER

8

SCALE: AS NOTED LAST REVISED: 7/6/2022